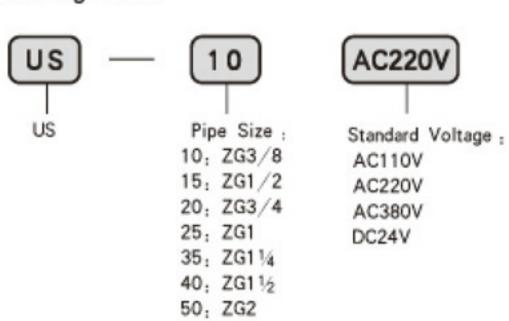


Ordering Code



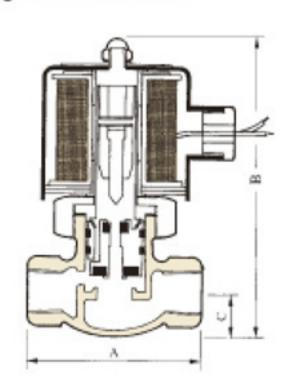
Specific Property:

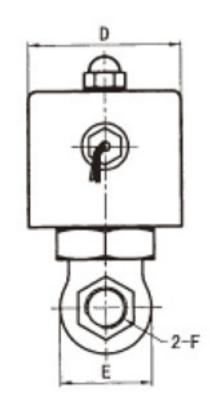
It adopts teflon hard seal structure, with reliable performance, anticorrosion, high-temperature resistance, large flow, high pressure, good waterproof performance and multiple wiring directions.

■ Technical Parameter

Item \ Specification	US-10	US-15	US-20	US-25	US-35	US-40	US-50		
Material of Body		Foundry							
Operating Method		Plunger Pilot							
Pipe Size	ZG3/8	ZG1/2	ZG3/4	ZG1	ZG1 1/4	ZG1 1/2	ZG2		
Nominal Diameter (mm)	17	17	17	20	30	30	50		
Applicable Fluid		Air , Water , Oil (50CST bellow), Steam							
Pressure Range		0.05~1.5MPa							
Applicable Temperature		-5 ~ 185°C							
Specified Voltage	AC12V, AC24V, AC36V, AC110V, AC220V, AC380V, DC12V, DC24V, DC110V								
Operating Voltage Range		± 10%							
Min, Activating Time		0,05S							
Install Method		Horizontal Fixing							

Figure Dimension





Specification	Α	В	С	D	E	F
US-10	83	146	21	ф 70	42	ZG3/8
US-15	83	146	21	ф 70	42	ZG1/2
US-20	83	146	21	ф 70	42	ZG3/4
US-25	90	162	26	ф 70	52	ZG1
US-35	110	183	36	ф 70	74	ZG11/4
US-40	110	183	36	ф 70	74	ZG1 1/2
US-50	163	223	47	ф 70	95	ZG2

UW Series Solenoid Valve

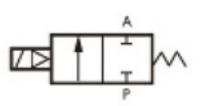












■ Graphics Sign

■ UW-50

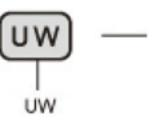
UW-40

UW-25

■ UW-15

■ UW-10

Ordering Code



Pipe Size : 10: ZG3/8 15: ZG1/2

10

20: ZG3/4 25: ZG1 35: ZG11/4

40; ZG1½ 50; ZG2



Standard Voltage : AC110V AC220V AC380V DC24V

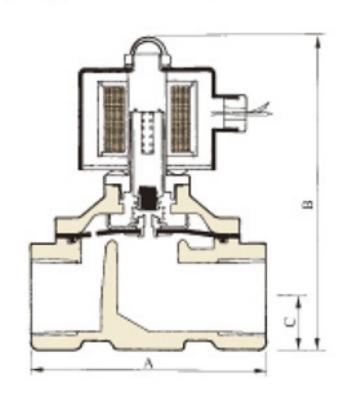
■ Specific Property:

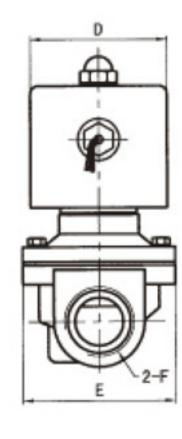
This guiding type valve adopts the diaphragm seal structure, with zero differential pressure starting function, large flow, simple structure, easy maintenance, good waterproof performance and multiple wiring directions.

■ Technical Parameter

Item) \ Specification	UW-10	UW-15	UW-20	UW-25	UW-35	UW-40	UW-50		
Material of Body	Foundry								
Operating Method	Film Pilot								
Pipe Size	ZG3/8	ZG1/2	ZG3/4	ZG1	ZG11/4	ZG11/2	ZG2		
Nominal Diameter (mm)	16	20	20	25	37	37	50		
Applicable Fluid	Air 、Water 、Oil (50CST bellow)								
Pressure Range	0~0.8MPa								
Applicable Temperature	-5~99°C								
Specified Voltage	AC12V, AC24V, AC36V, AC110V, AC220V, AC380V, DC12V, DC24V, DC110V								
Operating Voltage Range	± 10%								
Min, Activating Time	0,05S								
Install Method	Horizontal Fixing								

Figure Dimension





Specification	Α	В	С	D	E	F
UW-10	69	117	16	ф 50	57	ZG3/8
UW-15	69	117	16	ф 50	57	ZG1/2
UW-20	74	124	17	ф 50	57	ZG3/4
UW-25	99	135	23	ф 50	73	ZG1
UW-35	123	172	30	ф 70	95	ZG11/4
UW-40	123	172	30	ф 70	95	ZG1 ½
UW-50	168	209	37	ф 70	123	ZG2